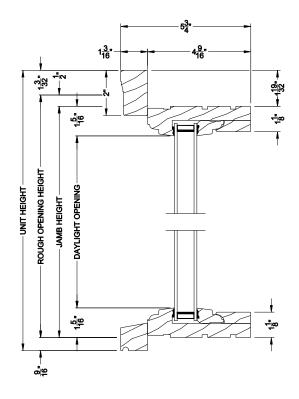
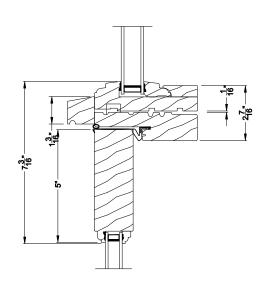
Weather Shield®

Hinged Door Transom

Weather Shield Series™

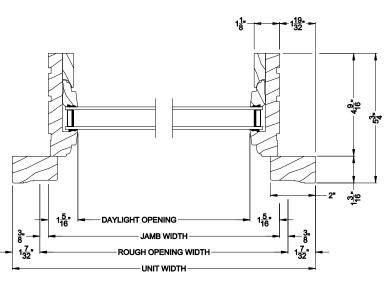
CROSS SECTION DETAILS

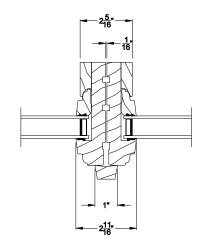




WEATHER SHIELD OUTSWING DOOR TRANSOM Horizontal Stack Section

WEATHER SHIELD OUTSWING DOOR TRANSOM (630) Vertical Section





WEATHER SHIELD OUTSWING DOOR TRANSOM Vertical Mull Section

WEATHER SHIELD OUTSWING DOOR TRANSOM (630)

Horizontal Section

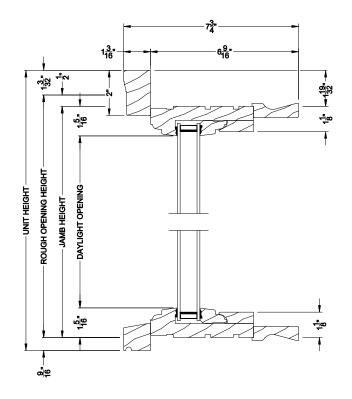
Note: All dimensions are approximate. Weather Shield reserves the right to change specifications without notice.

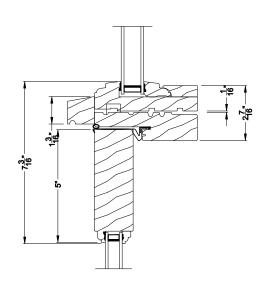
Weather Shield®

Hinged Door Transom

Weather Shield Series™

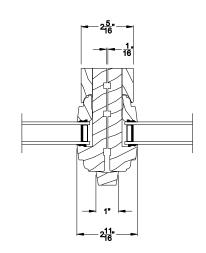
CROSS SECTION DETAILS





WEATHER SHIELD OUTSWING DOOR TRANSOM Horizontal Stack Section

WEATHER SHIELD OUTSWING DOOR TRANSOM (630) Vertical Section - 6 9/16" jamb



WEATHER SHIELD OUTSWING DOOR TRANSOM Vertical Mull Section

WEATHER SHIELD OUTSWING DOOR TRANSOM (630)

UNIT WIDTH-

DAYLIGHT OPENING

Horizontal Section - 6 9/16" jamb

Note: All dimensions are approximate. Weather Shield reserves the right to change specifications without notice.